

# IN PERSPECTIVE: ED SHEERAN STANDS ALONE

The \$775,591,676 gross that Ed Sheeran's "Divide Tour" generated is the highest ever for any tour. To put that massive figure in perspective, here are an assortment of things that Sheeran's record-breaking haul has surpassed in value.

# **\$768,400,000**

Estimated Powerball Lottery winnings by a Wisconsin resident in March 2019

# \$775,398,007

All-time worldwide box office gross for the original "Star Wars" - Box OfficeMojo

# **\$735,378,080**Total gross of U2's "360°" Tour

- Pollstar Data

# \$701,000,000

Total spent by Equifax to settle its 2017 cybersecurity breach - Equifax Inc.

# \$693,000,000

2018 Net Income reported by Goodyear Tires
- Goodyear 2018 Annual Report

# \$675,000,000

The cost of luxury fashion company Farfetch's recent acquisition of brand platform New Guards Group - Farfetch

# \$559,112,235

Total reported gross for Guns N' Roses' "Not In This Lifetime..." tour - Pollstar Boxoffice

# \$503,646,211

2018 GDP of Dominica, a Caribbean island nation with a population of 71,625 - World Bank

## \$500,000,000

Estimated amount Colts QB Andrew Luck left on the table with his early retirement - Colts owner Jim Irsay, quoted in a press conference

## \$500,000,000

The asking price for Nile Niami's "The One" mansion in L.A.'s Bel Air neighborhood, scheduled to hit the market in summer 2019 - The Society Group

### \$450,312,500

Auction price of Leonardo da Vinci's painting "Salvator Mundi" - Christie's

#### \$426,500,000

The total amount guaranteed to Mike Trout by the Los Angeles Angels over the next 12 years - Major League Baseball

#### \$410,600,000

Estimated production cost for "Pirates of the Caribbean: On Stranger Tides" - Forbes

#### \$200,000,000

Estimated value of Prince's estate in 2018 - Forbes






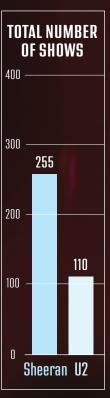




Maps courtesy of BatchGeo and Google.







# Top-Grossing Tours of All Time

Artist	Tour Name	Years	Gross (in millions)	Tickets Sold (in millions)	Shows
Ed Sheeran	Divide	2017-2019	\$775.5	8.9	255
U2	360°	2009-2011	\$735.3	7.2	110
Guns N' Roses	Not In This Lifetime	2016-ongoing	\$559.1	5.1	145
The Rolling Stones	A Bigger Bang	2005-2007	\$558.2	4.6	144
Coldplay	A Head Full of Dreams	2017-2017	\$523.0	5.3	114
Roger Waters	The Wall Live	2010-2013	\$460.2	4.1	220
AC/DC	Black Ice	2008-2010	\$441.9	4.9	165
Madonna	Sticky & Sweet	2008-2009	\$411.1	3.5	85
U2	Vertigo	2005-2006	\$395.6	4.6	131
Pink	Beautiful Trauma	2018-ongoing	\$380.3	3.0	154



# Denmark:

Most tickets sold for one artist in one day **France:** 

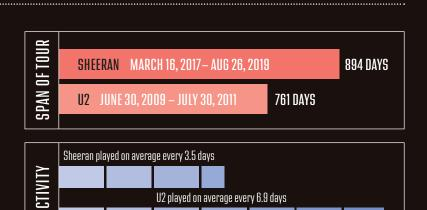
 $\label{eq:most concerts} \ \text{In the same stadium}$ 

# Ireland:

the biggest tour in Irish history

# **Scotland:**

Most tickets ever sold at Glasgow Hampden Park



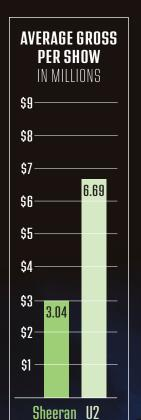



# **HONG KONG:**

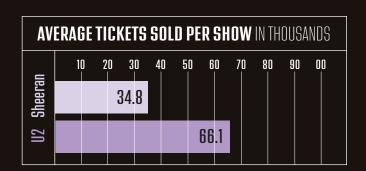
Biggest outdoor concerts performed in Hong Kong **AUSTRALIA**:

Highest ticket sales for a single concert tour in Australia **NEW ZEALAND:** 

Highest ticket sales for a single concert tour in New Zealand









# **BRAZIL:**

First artist to play three dates at Sao Paulo's Allianz Parque on one tour

## **SOUTH AFRICA:**

Biggest ever and highest grossing tour with 225,000 tickets sold

## INDONESIA:

Biggest concert in the history of Jakarta

## MALAYSIA:

Biggest concert in the history of Kuala Lumpur



